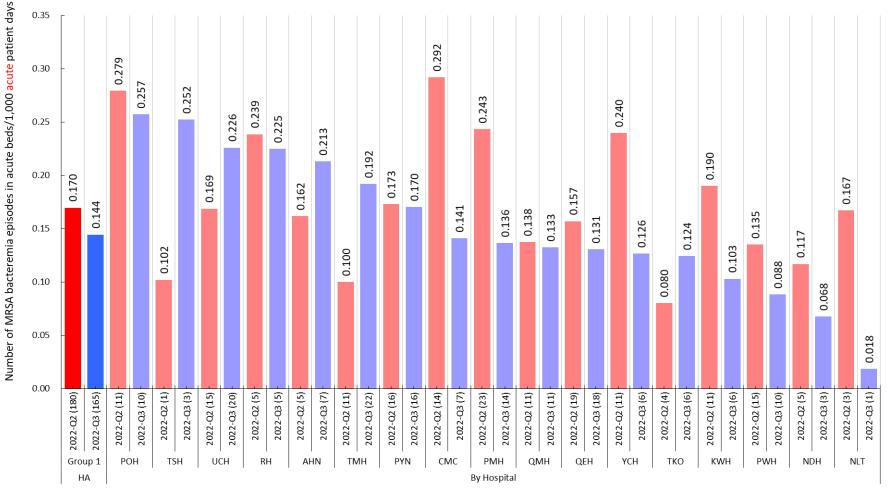
## MRSA Bacteremia in HA Hospitals – 2022-Q2 & 2022-Q3

Hospital Authority, HKSAR Data source: CDARS - MRSA statistics from MRSA Surveillance System

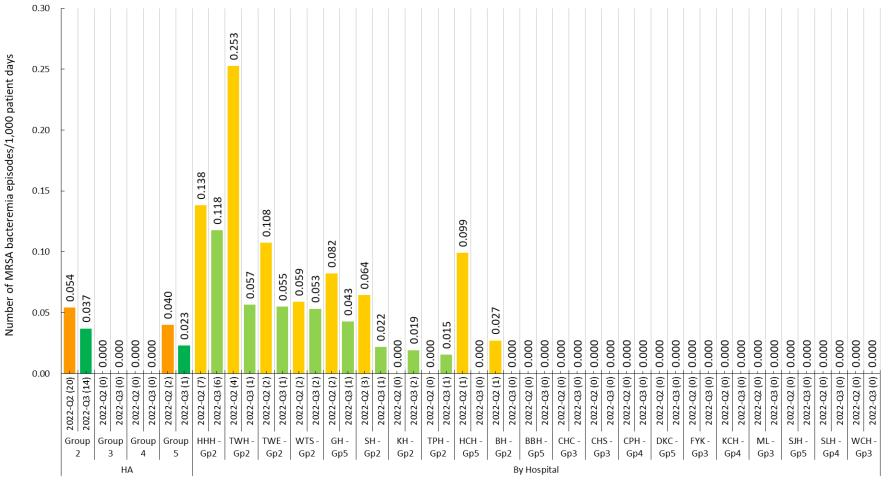


Hospitals - Quarter (Number of MRSA bacteremia episodes in acute beds)

Data source: MRSA Surveillance System (CDARS)

Remark: Hospitals ordered by rate in 2022-Q3 (descending), then by rate in 2022-Q2 (descending)

### MRSA bacteremia in acute beds in HA group 1 hospitals - 2022-Q2 & 2022-Q3

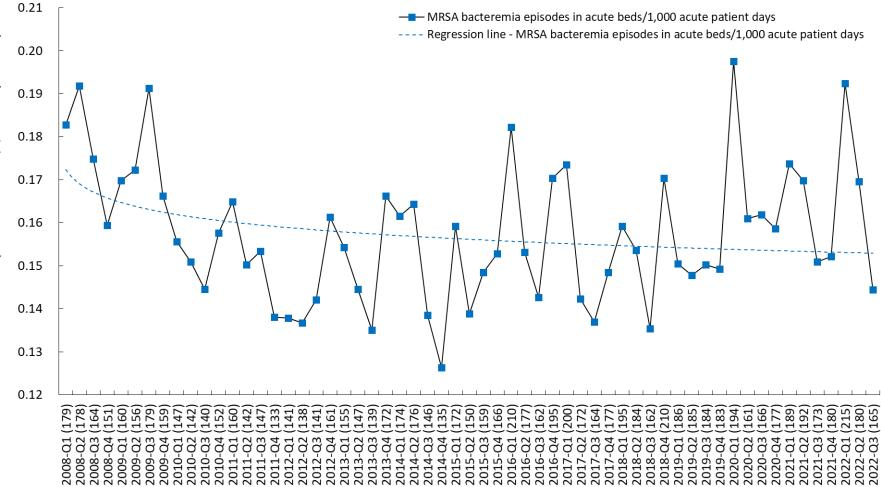


Hospitals - Quarter (Number of MRSA bacteremia episodes)

Data source: MRSA Surveillance System (CDARS)

Remark: Hospitals ordered by rate in 2022-Q3 (descending), then by rate in 2022-Q2 descending)

#### MRSA bacteremia in HA non-group 1 hospitals - 2022-Q2 & 2022-Q3

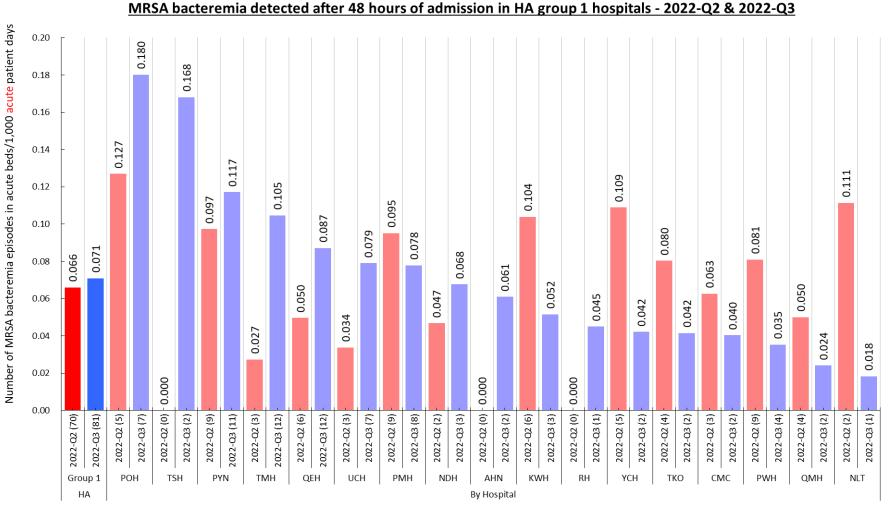


### MRSA bacteremia in acute beds in HA group 1 hospitals since 2008

Year-Quarter (Number of MRSA bacteremia episodes in acute beds)

Data source: MRSA Surveillance System(CDARS)

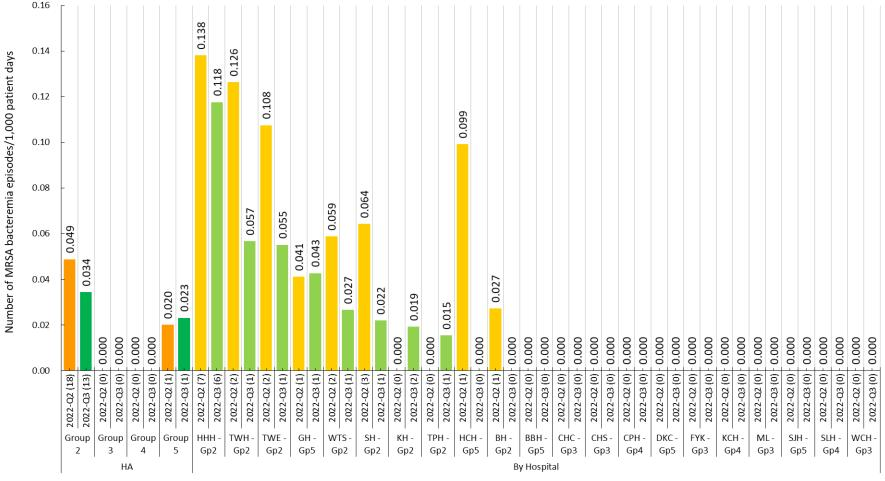
Number of MRSA bacteremia episodes in acute beds/1,000 acute patient days



Hospitals - Quarter (Number of MRSA bacteremia episodes in acute beds)

Data source: MRSA Surveillance System (CDARS)

Remark: Hospitals ordered by rate in 2022-Q3 (descending), then by rate in 2022-Q2 (descending)

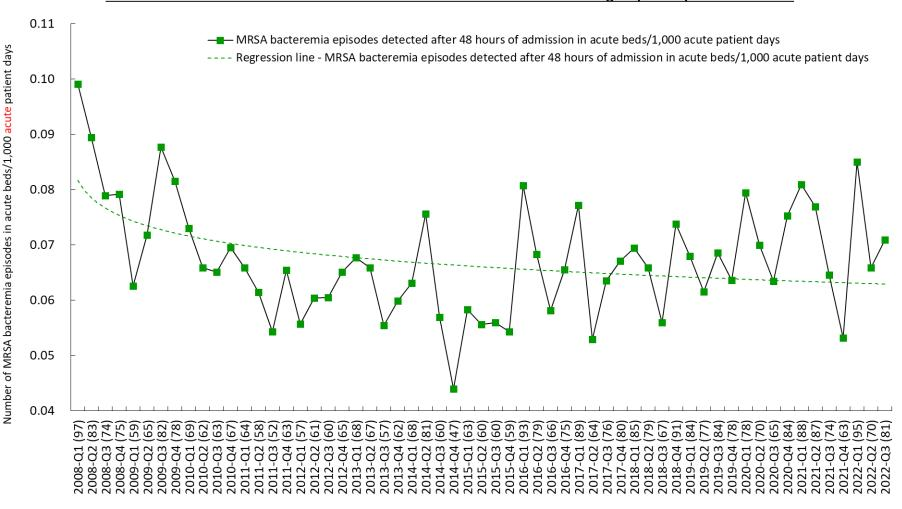


#### MRSA bacteremia detected after 48 hours of admission in HA non-group 1 hospitals - 2022-Q2 & 2022-Q3

Hospitals - Quarter (Number of MRSA bacteremia episodes)

Data source: MRSA Surveillance System (CDARS)

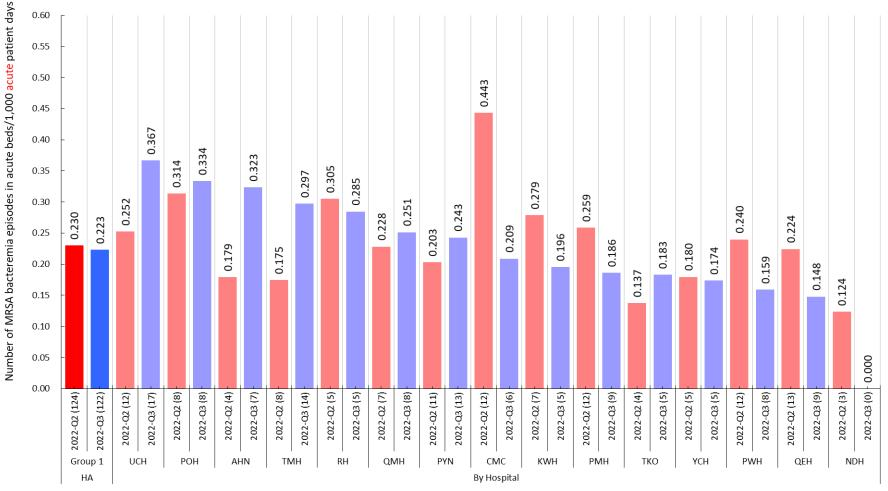
Remark: Hospitals ordered by rate in 2022-Q3 (descending), then by rate in 2022-Q2 (descending)



#### MRSA bacteremia detected after 48 hours of admission in acute beds in HA group 1 hospitals since 2008

Year-Quarter (Number of MRSA bacteremia episodes in acute beds)

Data source: MRSA Surveillance System(CDARS)

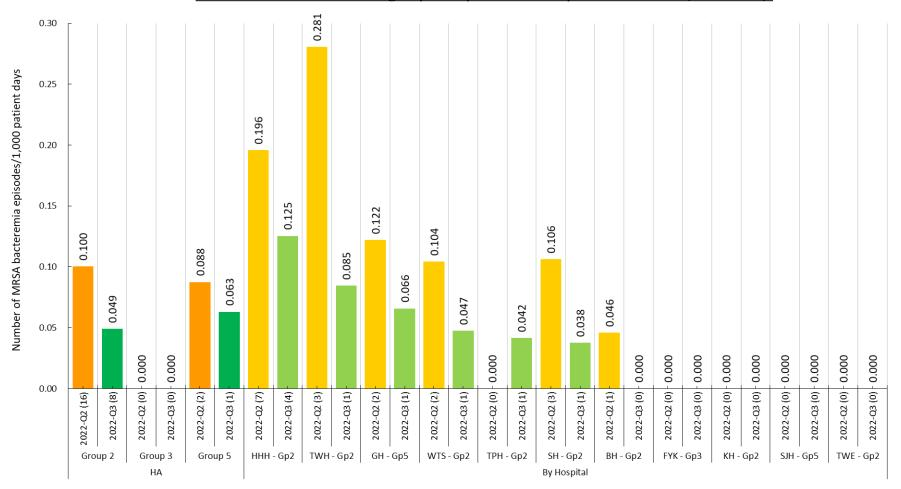


Hospitals - Quarter (Number of MRSA bacteremia episodes in acute beds)

Data source: MRSA Surveillance System (CDARS)

Remark: Hospitals ordered by rate in 2022-Q3 (descending), then by rate in 2022-Q2 (descending)

### MRSA bacteremia in acute beds in HA group 1 hospitals - MED department - 2022-Q2 & 2022-Q3

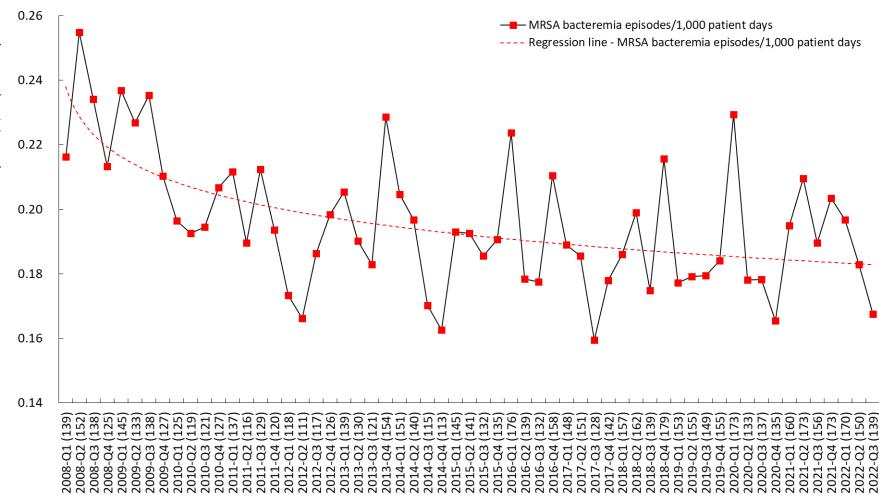


### MRSA bacteremia in HA non-group 1 hospitals - MED department - 2022-Q2 & 2022-Q3

Hospitals - Quarter (Number of MRSA bacteremia episodes)

Data source: MRSA Surveillance System (CDARS)

Remark: Hospitals ordered by rate in 2022-Q3 (descending), then by rate in 2022-Q2 (descending)



MRSA bacteremia in HA hospitals - MED department since 2008

Year-Quarter (Number of MRSA bacteremia episodes )

Data source: MRSA Surveillance System(CDARS)

Number of MRSA bacteremia episodes/1,000 patient days

# **Appendix I: Definition**

- MRSA bacteremia is defined as isolation of MRSA from blood cultures;
- Duplicate positive cultures within a two-week period from the same patient should be regarded as a single episode.

# **Appendix II: Hospital Code & Hospital Name**

HA Group 1 Hospitals			HA Non-group 1 Hospitals	
Hospital Code	Hospital Name	Hospital Code	Hospital Name	
AHN	Alice Ho Miu Ling Nethersole Hospital	BBH	Bradbury Hospice	
CMC	Caritas Medical Centre	BH	Hong Kong Buddhist Hospital	
KWH	Kwong Wah Hospital	CHC	Cheshire Home, Chung Hum Kok	
NDH	North District Hospital	CHS	Cheshire Home, Shatin	
NLT	North Lantau Hospital	СРН	Castle Peak Hospital	
PMH	Princess Margaret Hospital	DKC	Duchess Of Kent Children's Hospital At Sandy Bay	
POH	Pok Oi Hospital	FYK	Tung Wah Group Of Hospitals-Fung Yiu King Hospital	
PWH	Prince Of Wales Hospital	GH	Grantham Hospital	
PYN	Pamela Youde Nethersole Eastern Hospital	НСН	Hong Kong Children's Hospital	
QEH	Queen Elizabeth Hospital	ННН	Haven Of Hope Hospital	
QMH	Queen Mary Hospital	HKE	Hong Kong Eye Hospital	
RH	Ruttonjee Hospital	КСН	Kwai Chung Hospital	
ТКО	Tseung Kwan O Hospital	КН	Kowloon Hospital	
TMH	Tuen Mun Hospital	ML	Maclehose Medical Rehabilitation Centre	
TSH	Tin Shui Wai Hospital	OLM	Our Lady Of Maryknoll Hospital	
UCH	United Christian Hospital	SH	Shatin Hospital	
YCH	Yan Chai Hospital	SJH	St John Hospital	
		SLH	Siu Lam Hospital	
		ТРН	Tai Po Hospital	
		TWE	Tung Wah Eastern Hospital	
		TWH	Tung Wah Hospital	
		WCH	Wong Chuk Hang Hospital	
		WTS	TWGHS Wong Tai Sin Hospital	

# **Appendix III: Hospital Group & Description**

Hospital Group Code	Hospital Group Description
1	General acute hospitals with 24 hour A&E services
2	Hospitals with a mix of acute and non-acute services
3	Non-acute or infirmary hospitals
4	Psychiatirc hospitals
5	Acute hospitals of special nature